THIS IS A C.A.D. GENERATED DRAWING
DO NOT MAKE MANUAL REVISIONS TO MASTER.



## \* UNLESS OTHERWISE SPECIFIED TOLERANCES ON DECIMAL IS: ANGLE ±5\*

C ±0.3 D ±0.3 b ±0.012

25.0

0.984

33.3

1.311

47.1

1.854

63.5

2.500

39.6

1.559

35.8

1.410

42.0

1.654

51.0

2.008

 $E_{\pm 0.012}^{\pm 0.3}$ 

7.3

0.287

10.0

0.394

11.0

0.433

13.8

0.543

DIMENSIONS(mm/in)

B ±0.3 ±0.012

16.5

0.650

17.3

0.681

16.8

0.661

20.0

0.788

A ±0.3 ±0.012

31.2

1.228

39.6

1.559

54.2

2.134

69.0

2.717

SIZE

9

15

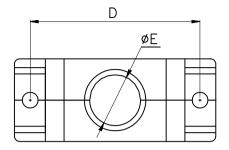
25

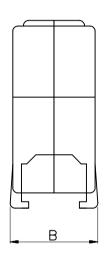
37

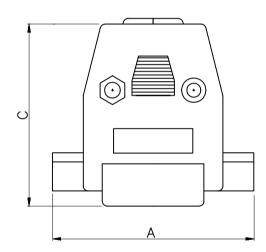
ORIGINAL ①
9PIN NEW MOLD
PART,
UPDATE DIM ⑤

## BACKSHELL KIT INCLUDES:

- (2)BACKSHELL HALVES
- (2)HOUSING SCREWS
- (2)MATING SCREWS
- (2)CRIMP SCREWS
- (2)NUT
- (2)CRIMP
- (2)WASHER







ORDERING INFORMATION:	SHORT JACKSCREWS

SIZE	SIZE P/N - KITTED PRODUCT CODE		
9-WAY 2360-0102-01 15-WAY 2360-0102-02		MHCCOV 9-SC-BK	
		MHCCOV15-SC-BK	
25-WAY	2360-0102-03	MHCCOV25-SC-BK	
37-WAY	2360-0102-04	MHCCOV37-SC-BK	

ORDERING INFORMATION: SHO	ORT IAC	KSCREWS

SIZE	P/N - KITTED	PRODUCT CODE
9-WAY	2360-0102-11	MHCCOV 9-SC-LG
15-WAY	2360-0102-12	MHCCOV15-SC-LG
25-WAY	2360-0102-13	MHCCOV25-SC-LG
37-WAY	2360-0102-14	MHCCOV37-SC-LG

INSULATOR: ABS UL94HB

SCREW: STEEL, NICKEL PLATED NUT: STEEL, NICKEL PLATED CRIMP: STEEL, NICKEL PLATED WASHER: STEEL, NICKEL PLATED INSULATOR COLOR: BK=BLACK, LG=GREY

THESE DRAWINGS AND SPECIFICATIONS ARE THE
PROPERTY OF MH CONNECTORS LTD. AND SHALL NOT
BE REPRODUCED, COPIED OR USED AS THE BASIS FOR
THE MANUFACTURE OR SALE OF APPARATUS WITHOUT
WRITTEN PERMISSION.

DRAWN		DATE	
JOHNNY	′	05-29	9-20
APPROVED		DATE	
DAMIEN		05-29	9-20
SCALE	SHEET	OF	REV:

F#HS COMPLIANT

THIS SERIES FULLY CONFORMS TO THE EUROPEAN UNION DIRECTIVES 2002/95/EC AND 2002/96/EC FOR RoHS COMPLIANCY.



MH CONNECTORS LTD.

	1	OF	1	5.0
DRAWING No				
MHCCOVXXSC-BK/LG				