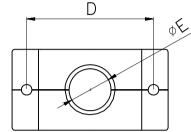
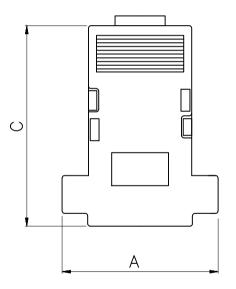
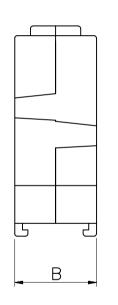
THIS IS A C.A.D. GENERATED DRAWING DD NDT MAKE MANUAL REVISIONS TO MASTER.



BACKSHELL KIT INCLUDES: (2)BACKSHELL HALVES (2)SCREW (1)SET CLIP







* UNLESS OTHERWISE SPECIFIED TOLERANCES ON DECIMAL IS: ANGLE ± 5* UNIT: MM

DIMENSIONS(mm/in)							
SIZE	A ±0.3 ±0.012	B ±0.3 ±0.012	$C_{\pm 0.012}^{\pm 0.3}$	D ±0.3 ±0.012	${\sf E}_{\pm 0.012}^{\pm 0.3}$		
9	30.8	16.0	39.2	24.99	8.2		
	1.213	0.630	1.543	0.984	0.323		
	39.00	15.5	39.6	33.3	11.4		
15	1.535	0.610	1.559	1.311	0.449		
25	53.6	16.8	41.7	47.1	11.0		
	2.110	0.662	1.642	1.854	0.433		

ORDERING INFORMATION:

SIZE	P/N - KITTED	PRODUCT CODE BLACK
9-WAY	2360-0101-01	MHCCOV 9-SN-BK
15-WAY	2360-0101-02	MHCCOV15-SN-BK
25-WAY	2360-0101-03	MHCCOV25-SN-BK

ORDERING INFORMATION:

SIZE	P/N - KITTED	PRODUCT CODE LIGHT GREY
9-WAY	2360-0101-11	MHCCOV 9-SN-LG
15-WAY	2360-0101-12	MHCCOV15-SN-LG
25-WAY	2360-0101-13	MHCCOV25-SN-LG

INSULATOR: SCREW: SET CLIP: INSULATOR COLOR: ABS UL94HB STEEL, NICKEL PLATED ABS BK=BLACK LG=GREY



THIS SERIES FULLY CONFORMS TO THE EUROPEAN UNION DIRECTIVES 2002/95/EC AND 2002/96/EC FOR RoHS COMPLIANCY.



BE REPRODUCED, COPIED OR USED AS THE BASIS FOR THE MANUFACTURE OR SALE OF APPARATUS WITHOUT WRITTEN PERMISSION. SCAL

THESE DRAWINGS AND SPECIFICATIONS ARE THE

PROPERTY OF MH CONNECTORS LTD. AND SHALL NOT

MH CONNECTORS LTD.

DRAWN	DATE				
HALEY		01-03-14			
APPROVED		DATE			
DAMIEN		01-03-14			
SCALE	SHEET	OF	REV:		
	1 (OF 1	4.0		
DRAWING No					
MHCCOVXX-SN-XX					