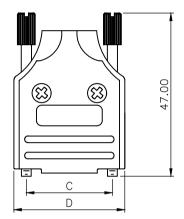
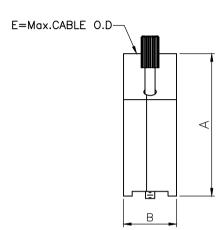
THIS IS A C.A.D. GENERATED DRAWING DO NOT MAKE MANUAL REVISIONS TO MASTER.

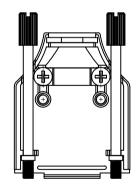
## .

## BACKSHELL KIT INCLUDES:

- (2)BACKSHELL HALVES
- (1)GROMMET
- (2)JACKSCREWS
- (2)SHELLSCREWS
- (2)CLAMPSCREWS
- (1)METAL CLAMP
- (1)METAL CLAMP FLAT















BACKSHELL MATERIAL: PLATING:

GROMMET: COLOR

SCREW: CLAMP:

OPERATING TEMP:

DIE CAST ZINC ALLOY NICKEL PLATED THERMOPLASTIC ABS NATURAL NICKEL PLATED STEEL, ZINC PLATED STEEL, SHEET, NICKEL PLATED -40°C TO +120°C





\* UNLESS OTHERWISE SPECIFIED TOLERANCES ON DECIMAL IS: ANGLE  $\pm$  1\* UNIT: MM .XX  $\pm$  0.50

DIMENSIONS(mm/in)							
SIZE	A ±.30 A ±.012	B ±.50 ±.020	C ±:25 ±:010	D ±1.3 D ±.051	Е		
9	41.3	15.4	24.99	32.2	13.0		
9	1.626	0.606	0.984	1.268	0.512		
15	43.3	15.4	33.32	40.6	13.0		
15	1.705	0.606	1.312	1.598	0.512		
25	49.5	15.4	47.04	54.5	13.0		
20	1.949	0.606	1.852	2.146	0.512		
37	54.3	15.4	63.50	70.7	13.0		
37	2.138	0.606	2.500	2.783	0.512		

## ORDERING INFORMATION:

SIZE	P/N - KITTED	PRODUCT CODE
9-WAY	6560-0136-01	MHDM-9-K
15-WAY	6560-0136-02	MHDM-15-K
25-WAY	6560-0136-03	MHDM-25-K
37-WAY	6560-0136-04	MHDM-37-K

THESE DRAWINGS AND SPECIFICATIONS ARE THE
PROPERTY OF MH CONNECTORS AND SHALL NOT BE
REPRODUCED, COPIED OR USED AS THE BASIS FOR
THE MANUFACTURE OR SALE OF APPARATUS WITHOUT
WRITTEN PERMISSION.

DRAWN	DATE
Johnny	11-24-15
APPROVED	DATE
Victor Lin	11-24-15

MH CONNECTORS, DIVISION OF EDAC

SCALE	SHEET	OF	REV:
1:1	1 OF	- 1	4.0
DRAWING No			

MHDM-XX-K