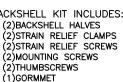
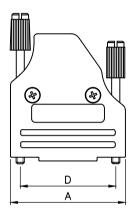
THIS IS A C.A.D. GENERATED DRAWING DO NOT MAKE MANUAL REVISIONS TO MASTER.

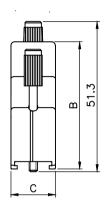


* UNLESS OTHERWISE SPECIFIED TOLERANCES ON DECIMAL IS: ANGLE ± 1° $.X \pm 0.5$ UNIT: MM

BACKSHELL KIT INCLUDES: (2)BACKSHELL HALVES (2)STRAIN RELIEF CLAMPS (2)STRAIN RELIEF SCREWS (2)MOUNTING SCREWS (2)THUMBSCREWS

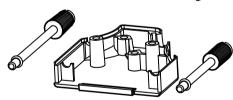


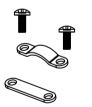




| DIMENSIONS(mm/in) | | | | | |
|-------------------|-----------------|-----------------|-----------------|-----------------|--|
| SIZE | A ±.50 ±.020 | B ±1.6 ±.063 | C ±1.6 ±.063 | D ±.50 ±.020 | |
| 9 | 32.0 | 43.0 | 15.5 | _ | |
| | 1.260 | 1.693 | 0.610 | _ | |
| 15 | 40.4 | 43.0 | 15.5 | 33.32 | |
| | 1.591 | 1.693 | 0.610 | 1.312 | |
| 25 | 54.0 | 48.0 | 15.5 | 47.04 | |
| | 2.126 | 1.890 | 0.610 | 1.852 | |
| 37 | 70.5 | 53.0 | 15.5 | 63.50 | |
| | 2.776 | 2.087 | 0.610 | 2.500 | |











ORDERING INFORMATION:

| SIZE | P/N - KITTED | PRODUCT CODE |
|--------|--------------|--------------|
| 9-WAY | 6560-0140-11 | MHEE35-9-K |
| 15-WAY | 6560-0140-12 | MHEE35-15-K |
| 25-WAY | 6560-0140-13 | MHEE35-25-K |
| 37-WAY | 6560-0140-14 | MHEE35-37-K |

SCALE

BACKSHELL MATERIAL: PLATING: COMPRESSION INSERT: 4-40 THUMBSCREWS: HOUSING SCREWS: STRAIN RELIEF CLAMP: STRAIN RELIEF SCREWS: OPERATING TEMP:

DIE CAST ZINC ALLOY NICKEL PLATED ABS-UL RECOGNIZED STEEL-Zn PLATED STEEL-Zn PLATED STEEL-NICKEL PLATED STEEL-Zn PLATED -40°C TO +120°C

THESE DRAWINGS AND SPECIFICATIONS ARE THE PROPERTY OF MH CONNECTORS LTD. AND SHALL NOT BE REPRODUCED. COPIED OR USED AS THE BASIS FOR THE MANUFACTURE OR SALE OF APPARATUS WITHOUT WRITTEN PERMISSION.

DATE DRAWN HALEY 01-11-14 APPROVED DATE



THIS SERIES FULLY CONFORMS TO THE EUROPEAN UNION DIRECTIVES 2002/95/EC AND 2002/96/EC FOR RoHS COMPLIANCY.



MH CONNECTORS LTD.

1 OF 1 3.0 1:1 DRAWING No MHEE35-XX-K

SHEET OF

REV: