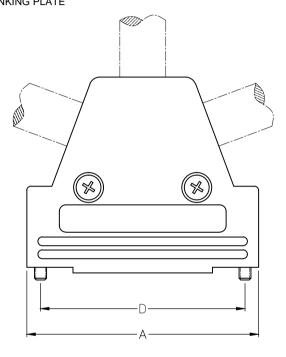
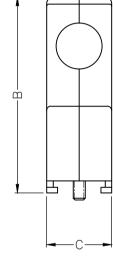
THIS IS A C.A.D. GENERATED DRAWING DO NOT MAKE MANUAL REVISIONS TO MASTER.



BACKSHELL KIT INCLUDES:

(2)BACKSHELL HALVES (2)JACKSCREW 4-40 (2)SHELL SCREW (2)METAL CLAMP (4)CLAMP SCREW (2)BLANKING PLATE





* UNLESS OTHERWISE SPECIFIED TOLERANCES ON DECIMAL IS: ANGLE ±1° UNIT: MM

DIMENSIONS(mm/in)						
Size	A±1.30 ±0.051	B±1.30 ±0.051	C ±1.20 ±0.047	D ±0.25 ±0.01		
9	31.00	41.40	15.00	24.99		
	1.221	1.630	0.591	0.984		
15	40.30	45.20	15.00	33.32		
13	1.587	1.780	0.591	1.312		
25	53.50	45.20	15.00	47.04		
23	2.106	1.780	0.591	1.852		
37	70.00	45.20	15.00	63.50		
- 57	2.756	1.780	0.591	2.500		

ABS UL 94-HB RATED

NICKEL JACKSCREW 4-40:

STEEL ZINC PLATED STEEL ZINC PLATED STEEL ZINC PLATED STEEL ZINC PLATED ABS UL RECOGNIZED

BLANKING PLATE: PLATING: NICKEL

OPERATING TEMP: -55°C TO +120°C



PLATING:

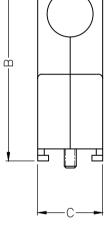
SHELL SCREW:

METAL CLAMP:

CLAMP SCREW:

BACKSHELL MATERIAL:

THIS SERIES FULLY CONFORMS TO THE EUROPEAN UNION DIRECTIVES 2002/95/EC AND 2002/96/EC FOR RoHS COMPLIANCY.



ORDERING INFORMATION:

SIZE	P/N-KITTED	PRODUCT CODE
9-WAY	6550-0100-01	MHTRI-M-09-K
15-WAY	6550-0100-02	MHTRI-M-15-K
25-WAY	6550-0100-03	MHTRI-M-25-K
37-WAY	6550-0100-04	MHTRI-M-37-K

THESE DRAWINGS AND SPECIFICATIONS ARE THE
PROPERTY OF MH CONNECTORS AND SHALL NOT BE
REPRODUCED, COPIED OR USED AS THE BASIS FOR
THE MANUFACTURE OR SALE OF APPARATUS WITHOUT
WRITTEN PERMISSION.

DRAWN	DATE
Johnny	11-24-15
APPROVED	DATE
Victor Lin	11-24-15

REV:

7.0

MH CONNECTORS, **DIVISION OF EDAC**

SCALE SHEET OF 1:1 1 OF 1

DRAWING No MHTRI-M-SERIES